

# **ACCOUNTANT'S COMPILATION REPORT**

То

The Municipal Commissioner, Nagar Nigam Rishikesh

We have compiled the accompanying financial statements of ULB Uttarkashi based on information you have provided. These financial statements comprise the Balance Sheet of ULB Uttarkashi as at March 31, 2022, the Statement of Profit and Loss, and Cash Flow Statement for the year then ended, and a summary of significant accounting policies and other explanatory information.

We performed this compilation engagement in accordance with Standard on Related Services 4410 (Revised), Compilation Engagements.

We have applied our expertise in accounting and financial reporting to assist the ULB in the preparation and presentation of these financial statements on the basis of accounting principles described in Note to the financial statements. We have complied with relevant ethical requirements.

These financial statements and the accuracy and completeness of the information used to compile them is the responsibility of the ULB.

Since a compilation engagement is not an assurance engagement, we are not required to verify the accuracy or completeness of the information provided by the ULB to us to compile these financial statements. Accordingly, we do not express an audit opinion or a review conclusion on whether these financial statements are prepared in accordance with the basis of accounting principles as des described in Note to the financial statements.

As stated in Note to accounts, the financial statements are prepared and presented in accordance with accounting principles as prescribed in Uttarakhand Municipal Accounting Manual-2021. The financial statements are prepared for the purpose described in Note to the financial statements. Accordingly, these financial statements may not be suitable for other purposes.

For, Tibrewal Chand & Co. Chartered Accountants

Yours Sincerely, Picture CA Roshan Jain

Partner

Membership No. : 518422

: Office : 1st Floor, KK - 5, Civil Township, Rourkela - 769004 Plot No 395/2, Rishabh Nagar, New Rajendra Nagar, Near Maharana Pratap College, Raipur - 492001 303, S.S. Vihar Apartment, Near Railway Heart Hospital, Karbigahiya, Patna - 800001 Plot No. 2A, Krishna Puri, Sodala, Jaipur - 302006

# ANNUAL FINANCIAL STATEMENT FOR F.Y. 2021-22

Consultancy Service for financial management support to urban local bodies for providing human resources in field of accounting with expertise in training and accounting software for preparation of OBS and updating accounts for three years along with AFS, Training implementing MAS- Cluster VII (Dehradun & Uttarkashi)

# Nagar Nigam- Rishikesh



नगर मिगम आण्कश

Code of	Description	Schedule No.	Current Year	Previous Year
Accounts	Description of Items	Schedule No.	Amount (Rs.)	Amount (Rs.)
iabilities				
	Own Fund Reserve & Surplus			
3-10	Corporation Fund/ Municipal Fund	B-1	16,977,027.62	298,308.0
3-11	Earmarked Funds	B-2	432,989.42	421,493.4
3-12	Reserves	B-3	206,115,021.58	166,286,934.5
	Total Own Fund Reserves and Surplus		223,525,038.62	167,006,736.0
3-20	Grants, Contributions for specific purposes	B-4	127,277,304.17	181,576,105.3
	Loans			
3-30	Secured loans	B-5	-	-
3-31	Unsecured loans	B-6	-	-
	Total Loans		-	-
	Current Liabilities and Provisions		_	
3-40	Deposits received	B-7	1,627,807.00	-
3-41	Deposit works	B-8	-	-
3-50	Other liabilities (Sundry Creditors)	B-9	30,142,732.00	15,684,747.00
3-60	Provisions	B-10	-	1,264,385.00
	Total Current Liabilities and Provisions		31,770,539.00	16,949,132.00
	TOTAL LIABILTIES		382,572,881.79	365,531,973.33
SSETS				
4-10	Fixed Assets	B-11		
	Gross Block		807,751,171.00	703,148,722.00
4-11	Less: Accumulated Depreciation		595,229,442.33	536,861,787.42
	Net Block		212,521,728.67	166,286,934.58
4-12	Capital work-in-progress	B-12	-	-
	Total Fixed Assets		212,521,728.67	166,286,934.58
	Investments			
4-20	Investment - General Fund	B-13	-	-
4-21	Investment-Other Fund	B-14	-	-
	Total Investments Current		-	-
4-30	Stock in hand (Inventories)	B-15	-	-
	Sundry Debtors (Receivables)			
4-31	Gross amount outstanding	B-16	14,669,798.00	
4-32	Less: Accumulated provision		930,757.50	
	Net amount outstanding		13,739,040.50	9,841,998.50
4-40	Prepaid expenses	B-17	109,046.38	-
4-50	Cash and Bank Balances	B-18	156,203,066.24	189,403,040.25
4-60	Loans, advances and deposits	B-19		-
4-61	Less: Accumulated provision			
	Net amount outstanding		-	-
	Total Current Assets, Loans & Advances		170,051,153.12	199,245,038.75
4-70	Other Assets	B-20	•	-
4-80	Miscellaneous Expenditure (to	B-21	-	-
4-80	the extent not written off)	8-21		
	TOTAL ASSETS		382,572,881.79	365,531,973.33
	Notes to the Balance Sheet	B-22	in the second se	, , , , , , , , , , , , , , , , , , , ,

## Nagar Nigam- Rishikesh Balance Sheet as on 31st March 2022

For, Tiberwal Chand & Co.

Chartered Academicante

CA Roshan Jain Authorized Signatory M. No. 518422

मेंगर निगम, जिनिक जगर निगम, ज्हविकेश नेगर, निगम, जिनिक

Wh लेखा अधिकारी

लेखा अधिकारी नगर निगम, ऋषिकेश

ण्फ्रे सहायक नगर आयुक्त नगर निगम, क्रपिकेश

Code No.	Income and Expenditure Statement for the Item/ Head of Account	Schedule No.	Current Year Amount (Rs.)	Previous year Amount (Rs.)
1	2	3	4	5
	INCOME			
1-10	Tax Revenue	-1	11,649,711.00	-
1-20	Assigned Revenues & Compensation	1-2	-	-
1-30	Rental Income from Municipal Properties	I-3	4,280,184.00	-
1-40	Fees & User Charges	1-4	33,768,119.28	
1-50	Sale & Hire Charges	1-5	724,180.00	-
1-60	Revenue, Grants, Contributions & Subsidies	1-6	281,609,927.66	-
1-70	Income from Investments	1-7	-	-
1-71	Interest Earned	1-8	485,653.00	-
1-80	Other Income	1-9	141,488.00	-
1-90	Income from Commercial Projects	I-19	-	-
A	Total- INCOME		332,659,262.94	-
	EXPENDITURE			
2-10	Establishments Expenses	I-10	145,795,045.00	-
2-20	Administrative Expenses	I-11	22,418,831.62	-
2-30	Operations & Maintenance	I-12	83,154,226.00	-
2-40	Interest & Finance Expenses	I-13	11,402.79	-
2-50	Programme Expenses	I-14	5,328,112.00	-
2-60	Revenue, Grants, Contributions & Subsidies	I-15	-	-
2-70	Provisions & Write-off	I-16	889,453.00	-
2-71	Miscellaneous Expenses	I-17		-
2-72	Depreciation		58,367,654.91	
В	Total- EXPENDITURE		315,964,725.32	-
A-B	Gross Surplus/(Deficit) of income over		16,694,537.62	-
	expenditure before Prior Period Items			
2-80	Add :- Prior Period Items (Net)	I-18	15,818.00	
	Gross Surplus/(Deficit) of income over		16,678,719.62	-
	expenditure after Prior Period Items			
2-90	Less:- Transfer to Reserve Funds	+	16,678,719.62	
	Net Balance being surplus/(deficit) carried		10,070,719.02	-
	over to Municipal Fund			

Nagar Nigam- Rishikesh Income and Expenditure Statement for the period from 01/04/2021 to 31/03/2022

For, Tiberwal Chand & Co. Chartered Accountants



CA Roshan Jain Authorized Signatory M. No. 518422

लेखाकार नगर निगम, ऋषिकरा लेखां लिगिल्ल जगर निगम, ऋषिकेश

८ लेखा अधिकारी नगर निगम, ऋषिकेश

सहायक नगर आयुक्त नगर निगम, ऋषिकेश

Nagar Nigam- Rishikesh	
Statement of Cash Flow Statement as on 31st March 2022	ł

Particulars	Current Year (Rs.)	Previous Year (Rs.)
a. Cash flows from Operating Activities		
Cash Receipt from:		
Taxation	11,649,711.00	-
Sales of Goods and Services	38,772,483.28	
Grants related to Revenue/General Grants	281,609,927.66	-
Interest Received	485,653.00	-
Other Receipts	141,488.00	-
Less: Cash Payment for:		
Employee Costs	145,795,045.00	-
Superannuation	-	-
Suppliers	110,901,169.62	-
Interest Paid	11,402.79	-
Other Payments	59,272,925.91	-
Cash generated from/ (used in) operating activities	16,678,719.62	-
Less/ Add: (Increase) / Decrease in Debtors	-3,897,042.00	-
Less/ Add: (Decrease) / Increase in Current Liabilities	14.821,407.00	
Net cash renerated from/ (used in) operating activities (a)	27,603,084.62	
b. Cash flows from Investing Activities		
(Purchase) of fixed assets & CWIP	-46,234,794.09	
Increase/ (Decrease) in Special funds/ grants	-54,298,801.16	
(Increase)/ Decrease in Earmarked funds	11,496.00	
(Purchase) of Investments		
(Increase)/ Decrease in Reserve	39,828,087.00	
Add:		
Proceeds from disposal of assets		
Proceeds from disposal of investments		
investments income received		
Increase/ (Decrease) in Prepaid Expenses	-109,046.38	
Interest income received		
Net cash generated from/ (used in) investing activities (b)	-60,803,058.63	-
c. Cash flows from financing activities		
Add:		
Loan from banks/ others received	-	
Corporation Fund		
Loan repaid during the period		
pan repaid during the period		
Loans to others		
inance expenses		
vet cash generated from (used in) financing activities (c)	-	· · ·
let increase/ (decrease) in cash and cash equivalents	-33,199,974.01	-
	55,155,574.01	,
a+ b + c)	189,403,040.25	
ash and cash equivalents at beginning of period	156,203,066.24	
ash and cash equivalents at end of period	156,203,066.24	
ash and Cash equivalents at the end of the year comprises of the	156,203,066.24	-
ollowing account		
alances at the end of the year:		
Cash Balances		
Bank Balances		
. Scheduled co-operative banks	156,203,066.24	
Balances with Post offices	·	
Balances with other banks	-	
Total	156,203,066.24	-

For, Tiberwal Chand & Co.

Chartered Accesters (L W

CA Roshan Jain Authorized Signatory M. No. 518422

लेखा लिपिक नगा िला, ऋषिलेख

मित्राकार

त्रगर निगम, ऋषिकेश

एक लेखा अधिकारी नगरी निगम, ऋषिकेश

us

सहायक नगर आयुक्त नगर निगम, ऋषिकेश

Schedules to Balance Sheet Nagar Nagam- Rishikesh

298,308.00 16,678,719.62 16,977,027.62 Balance at the end of current year (Rs.) 7 (5-6) the Deductions during the year (Rs.) 9 298,308.00 16,977,027.62 16,678,719.62 Total (Rs.) 5 (3+4) Additions during the year (Rs.) 4 298,308.00 **Opening balance as per** 298,308.00 the last account (Rs.) m Schedule B-1: Corporation Fund/ Municipal Fund [Code No. 310] 310-90 Excess of Income & Expenditure 310-10 Corporation/ Municipal Fund Total Municipal fund (310) Particulars Code No.

٨



ा अधिकारी मि, ऋषिकंश

m.

S

	Schedules to Balance Sheet	
NREN	Nagam-Rishikesh	

Schedule B-2: Earmarked Funds - Special Funds/Sinking Fund/Tn	A DESCRIPTION OF THE OWNER OF					Nagar Nagar-Rishikesh Schedule B-2: Earmarkeë Funds - Special Funds/Sinking Fund/Trust or Agency Fund [Code No. 311] (Amount in Rs )								
Perticulars	Special Fund 1	Special Fund 2	Special Fund 3	Special Fund 4	Special Fund 5	Special Fund 6	Special Fund 7							
Code No.														
(a) Opening Balance	421,493.42		-	-	-									
(b) Additions to the Special Fund	11,496.00													
(ii) Transfer from Municipal Fund			-	-	-									
(iii) Interest earned on special Fund Investment		-	-	-	·	-								
(iii) Profit on disposal of Special Fund Investment		-	-	-	-	-								
(w) Appreciation in value of Special Fund Investment	-	-	-	-	- *	-	-							
(v) Other addition (Specify nature)	-	-	· -	-	-	-	-							
Total (b)	11,496.00	-	-	-	· -	-	-							
Total (a+b)	432,989.42	-	-	-	-	-	-							
(c)Payments out of funds														
(I) Capital expenditure on														
Fixed Assets*	-	-		-	-	-								
Others	-	-	-		-	-	-							
sub-total	-	-		-	-	· -								
III) Revenue Expenditure on	-	-	• •	-	-	-	-							
Salary, Wages and allowances etc.	-	-	-	-	-	-	-							
Rent	-	-	-	-	-	>-								
Other administrative charges	18 - E	-	-	-	-	-	-							
Sub - total	-	-	-	-	-		-							
画) Other:														
Loss on disposal of Special Fund Investments		-	-	-	-	-	-							
Diminution in Value of Special Fund Investments	-	-		-	-	-								
ransferred to Municipal Fund	• •	-	-	-	-	-	-							
ub -Total	-	-	-	-	-	-								
otal of (I+II+III) ( c )	-	-	-	-	-	-	•							
iet balance at the year end (a+b)-(c)	432,989.42	-	-	-	-	-	-							
rant Total of Special Funds	432,989.42	-	-	-	-	•								



लेखा अधिकारी नगर निगम, ऋषिकेश

#### Schedules to Balance Sheet Nagar Nagam- Rishikesh

#### Schedule B-3: Reserves [Code No 312]


Code No.	Particulars	Opening Balance (Rs.)	Addition during the year (Rs.)	Total (Rs.)	Deduction during the year (Rs.)	Balance at the end of the current year (Rs.)
1	2	3	4	5 (3+4)	6	7 (5-6)
312-10	Capital Contribution				-	-
312-11	Capital Reserve	118.00	46.00	164.00		164.00
	Grant against Fixed Assets	166,286,816.58	90,107,694.00	256,394,510.58	50,279,653.00	206,114,857.58
312-20	Borrowing Redemption Reserve	-	-	-	-	
312-40	Statutory Reserve	-	-	-	-	-
312-50	General Reserve	-	-	-	-	
312-60	Revaluation Reserve	-	-	-	-	-
	Total Reserve funds	166,286,934.58	90,107,740.00	256,394,674.58	50,279,653.00	206,115,021.58

M रिलेखा लिफ्टिश्मिमे दियाहोस् र निगम, हिंग्हिलेश का नगर निगम, \* Barrered Account

लेखा अधिकारी नगर निगम, ऋषिकेश

#### Schedules to Balance Sheet Nager Nagers-Richikesh

Schedule B-4: Grants & Contribution for Specific Po	urposes [Code No. 320	)		-			(Amount in Rs.)
Perincipan	Grants Rom Central Gori.	Grants from State Government	Grants from Other Govt. Agencies	Grants from Financial Ins.	Grants from Welfare Bodies	Grants from International Organizations	
Cade No.							
(a) Opening Balance	137,750,146.29	43,825,959.04		-	-	-	
(b) Addition to the Grants*							
(i) Grant received during the year	73,332,071.00	224,632,365.10	-	-	-	-	
(ii) Interest/Dividend earned on Grant Investments	111,898.00	1,516,015.00	-	-	-	-	-
(iii) Profit on disposal of Grant Investments	-	-	-	-	-	-	-
(w) Appreciation in Value of Grant Investments	-	• -	-	-	-	-	-
(v) Other addition (Specify nature)			-	-	-	-	-
Total (b)	73,443,969.00	226,148,380.10		-	-		-
Total (a+b)	211,194,115.29	269,974,339.14		-	-	-	-
( c ) Payments out of funds							
(I) Capital Expenditure on							
Fixed Assets*	-	-	-	-	-	-	-
Others	73,783,294.00	16,324,400		-	-	-	-
Sub - total	73,783,294.00	16,324,400.00	-	-	-	-	-
(ii) Revenue Expenditure on							
Salary, Wages and allowances etc.			-	-	-	-	-
Rent	-	-	-	-	-	-	-
Others .	55,381,077	175,949,198		-	-	-	
Sub - total	55,381,077	175,949,198	-	-	-	-	
(III) Other:							
loss on disposal of grant Investments	-	-	-	-	-	-	-
Dimutation in Value of Grant Investments	-	-	-	-	-	-	
nter grant/bank charges Grants Refunded			·-	-	-	-	-
Others	32,453,182						
ub -total	32,453,182	-	-	-	-	-	-
otal ( c ) [i+ii+iii]	161,617,552.36	192,273,598	-	-	-	-	-
let balance as on at the year end (a+b)-(c)	49,576,562.93	77,700,741.24	-	•	-	-	
Intel Grants & Contribution for Specific Purposes	49,576,562.93	77,700,741.24		-	-	-	-



ुभ्रि लेखा अधिकारी नगर निगम, ऋषिकेश

,

,

>

2

)

2

,

,

#### Schedules to Balance Sheet Nagar Nagam- Rishikesh

Code No.	Particulars	Current Year Amount (Rs.)	Previous Year Amount (Rs.)
1	2	3	· 4
330-10	Secured Loans from Central Government	-	-
330-20	Secured Loans from State government	-	-
330-30	Secured Loans from Govt. bodies & Associations		-
330-40	Secured Loans from international agencies	-	-
330-50	Secured Loans from banks & other financial institutions	-	-
330-60	Other Term Loans	-	-
330-70	Bonds & debentures	-	- 1
330-80	Other Loans	-	-
	Total Secured Loans	-	-



টেজা অঘিকার্থা লম্বা অঘিকার্থা লগৎ লিগন, চ্যুজিফাঁলা

#### Schedules to Balance Sheet

## Nagar Nagam- Rishikesh

#### Schedule B-6: Unsecured Loans [Code No 331]

)

2

Code No.	Particulars	Current Year Amount (Rs.)	Previous Year Amount (Rs.)
1	2	3	4
331-10	Unsecured Loans from Central Government		
331-20	Unsecured Loans from State government		
331-30	Unsecured Loans from Govt. bodies & Associations		
331-40	Unsecured Loans from international agencies		
331-50	Unsecured Loans from banks & other financial institutions		
331-50	Other Term Loans	-	
331-70	Bonds & debentures	-	
331-80	Other Loans		
tal Un-Secu	red Loans	-	

#### Schedule B-7: Deposits Received [Code No 340]

Code No.	Particulars	Current Year Amount (Rs.)	Previous Year Amount (Rs.)
1	2	3	4
340-10	Deposits From Contractors and suppliers	1,627,807.00	
340-20	Refundable Deposits received for revenue connections	-	-
340-30	Deposit From staff	-	-
340-80	Deposit - Others	-	-
Total deposits I	otal deposits received		-

Schedule B-8: Deposit Works [Code No 341]

					Amount in Rs	
Code No.	Name of Funding agency	Opening balance as the beginning of the year Amount (Rs)	Additions during the current year Amount (Rs)	Utilisation / expenditure Amount (Rs)	Balance outstanding at the end of the current year Amount (Rs)	Income earned
1	2	3	4	5	6	7
341-10-01		-	-	-	-	-
341-10-02		-	-	-	-	-
341-10-03		-	-	-		-
341-10-04		-	-	-	-	-
	Total of deposit works	-	-	-	-	



ण्णे लेखा अधिकारी नगर निगम, ऋषिकेश

## **Schedules to Balance Sheet** Nagar Nagam- Rishikesh

## Schedule B-9: Other Liabilities [Code No 350]

]

)

)

)

)

•

こううううう

Code No.	Particulars	Current Year Amount (Rs.)	Previous Year Amount (Rs.)
1	2	3	4
350-10	Creditors	23,606,108.00	4,863,729.00
350-11	Employee Liabilities	5,576,147.00	10,540,578.00
350-12	Interest Accrued and Due		·
350-20	Recoveries Payable	890,427.00	270,444.00
350-30	Government Dues Payable	70,050.00	9,996.00
350-40	Refunds Payable	-	-
350-41	Advance Collection of Revenues	-	· _
350-80	Others	-	-
Total	Other liabilities (Sundry Creditors)	30,142,732.00	15,684,747.00

#### Schedule B-10: Provisions [Code No. 360]

Code No.	Particulars	Current Year Amount (Rs.)	Previous Year Amount (Rs.)
1	2	3	4
360-10	Provision for Expenses		1,264,385.00
360-20	Provision for Interest	-	-
360-30	Other Provisions	-	-
	Total Provisions	-	1,264,385.00



ट्रा लेखा अधिकारी नगर निगय, ऋषिकेश

नगर निगम, ऋषिकेश

लपिक

ले

#### **Schedules to Balance Sheet** Nagar Nagam- Rishikesh

#### Schedule B-9: Other Liabilities [Code No 350]

P

9

3

J

3

3

3

3

3

3

3

7

3

3

3

3

3

9

3

3

>

3

>

)

>

Code No.	Particulars	Current Year Amount (Rs.)	Previous Year Amount (Rs.)
1	2	3	4
350-10	Creditors	23,606,108.00	4,863,729.00
350-11	Employee Liabilities	5,576,147.00	10,540,578.00
350-12	Interest Accrued and Due		-
350-20	Recoveries Payable	890,427.00	270,444.00
350-30	Government Dues Payable	70,050.00	9,996.00
350-40	Refunds Payable	-	-
350-41	Advance Collection of Revenues	-	-
350-80	Others	-	-
Total	Other liabilities (Sundry Creditors)	30,142,732.00	15,684,747.00

#### Schedule B-10: Provisions [Code No. 360]

Code No.	Particulars	Current Year Amount (Rs.)	Previous Year Amount (Rs.)
1	2	3	4
360-10	Provision for Expenses		1,264,385.00
360-20	Provision for Interest	-	-
360-30	Other Provisions	-	-
	Total Provisions	-	1,264,385.00



भावम् त्याकार्थं, स्त्रीयकेश ल लिपिक नगर निगम, ऋषिकेश

ट्राफ्र लेखा अधिकारी नगर निगय, ऋषिकेश

Schedule B-11: Fixed Assets (Code No 410 & 411)

# Schedules to Balance Sheet Nagar Nigom-Rishikesh

		the second second second second	S and the second s	Gross Block							
Code No	Particitat	Opening Balance	Additions during	durland	It was a set of the se	later 28 and 28 and 20 and	Accumulated	Accumulated Depreciation	COUNTRACTOR AND A DESCRIPTION OF A DESCR	and the second second second second	14
利用に	Liennin	「「「「「「「「」」」」」	the period	the norlod	Total at the end of the year Opening Balance Additions during Deductions during Total at the and	<b>Opening Balance</b>	Additions during	Deductions during	Total at the and	At the and of late	94K
A A CHART			ALL ALL				the period	the period	of the year	(and a state of the local state	previous year
410-10	Land 2	8	4			「「「「					
410-20	Buildines	118.00	46.00	,	9	7	8	6	10	11	17
410-21	Parks & Playsrounds	3,885,193.00	322,744.00	·	164.00	•		•	•	10141	11800
	Infrastructure Accerts	8,301,691.00	148,922.00	•	0,/56//07/	1,329,944.60	130,319.06	•	1,460,263.66	AE 612/10/.5	7565 748 40
410-30	Roads and Bridges	CO0 101 200 000			00'510'055'0	B,301,656.00	28,295.00	•	8,329,951.00	120,65210	19.55
410-31	Sewerage and drainage	009,187,245.00	20,428,331.00		628 615 576 00						
410-32	Waterways	13 555 447.00	20,097,499.00		20 900 946 00	04145,041.00	44,562,605.00	•	558,707,646.00	00'016'106'69	94/ALTACO
410-33	Public Lighting	00.9/1/500,61	817,600.00		00.042/00/00/00	1 111 120 100 100	1,208,610.00	•	1,259,468.00	19,641,478.00	757.549.00
	Other accerts	00.585,988,55	39,644,960.00		73 641 552 00	00'06£'T££'T	1,333,793.00		2,665,183.00	00,662,767,11	17 73 716 00
410-40	Plants				00.000'1 50'01	3,209,800.00	6,041,275.00		9,311,075.00	64,330,478,00	30.775.770 (2)
410-50	Vehicles	4,333,4SS.00	3,421,743.00	•	7 765 274 20						
410-50	Office & other sourcement	16,840,148.00	11,637,799.00		00.152,657,7	1,267,063.45	721,665.70	•	1,988,729.15	5,766.501.85	3144.474 44
410-70	Firmitine Extense Extense	2,270,320.00	1,866,709.00		4 177 000 00	4,845,824.00	2,331,336.00	•	7,177,160.00	21.300.787.00	11 004 274 00
	electrical applicances	3.567 404 00			00.620,161,4	1,025,212.00	509,045.00	•	1,534,257.00	2,602,772,00	1.245 108 00
410-22	Statues, hentage assets, antiques &		00.068,614	·	3,981,294.00	1,118,486.37	1,144,103.43	•	2,262,589.80	1,718,704.20	2,443,917 63
	other works of art	1,809,700.00	•		00 007 809 1						
410-50	Other fixed assets and non-current	C 568 100 00						•	•	1,809,700.00	1209,700,00
	assets (includes intangible Assets)	00.651,500,0	5,802,206.00	•	11,370,405.00	176,512.00	356.607.72				
	local	703,148,722.00	104,602,449.00		001 JE4 171 00			•	2//611/220	10,837,285.28	00/23/162/2
					00.1111110/100	77.787,787,787,000 236,861,787.42	58,367,654.91	•	595,229,442.33	212,521,728.67 166,226,934 53	166,226,934.53



लेखा लिपेक मगर निगम, म्हपिकेश

#### Schedules to Balance Sheet Nagar Nigam-Rishikesh

Schedule B-12: Capital Work in Progress (CWIP) - [Code 412]

•

,

)

Details of Fixed Asset head*	CWIP at the beginning of FY	CWIP created during the year	CWIP capitalised during the year	CWIP at the end of FY
(A)	(B)	(C)	(D)	(E=B+C-D)
Buildings				
Parks and Playgrounds		-	-	
Roads and Bridges			-	
Sewerage and Drainage			-	
Water Ways	-	-	-	
Public Lighting		-	-	
Plant and Machinery	-	-	-	
Total	-	-	-	

A list of Contract-wise CWIP at the end of the FY will be annexed to this schedule

Schedule B-13: Investments - General Fund (Code 420) Amount Rs.

Code No.	Particulars	With whom invested	Face value (Rs.)	Current year Carrying Cost (Rs)	Previous year Carrying Cost (Rs)
1	2	3	4	5	6
420-10	Central Government Securities		_	-	-
420-20	State Government Securities			-	-
420-30	Debenture and Bonds		-	-	
420-40	Preference Shares		-	-	-
420-50	Equity Shares		•	-	-
420-60	Units of Mutual Funds		-	-	-
420-80	Other Investments		-	-	•
stal of Investments Gene	eral Fund			-	



ण्णे लेखा अधिकारी नगर निगम, ऋषिकेश

# Schedules to Balance Sheet Nagar Nigam- Rishikesh

# Schedule B-14: Investments - Other Funds [Code 421]

9

3

9

9

)

)

)

)

>

)

)

)

)

5

)

5

9

9

9

9

)

)

)

>

)

)

Code No.	Particulars	With whom Invested	Face value (Rs.)	Current year Carrying Cost (Rs)	Previous year Carrying Cost (Rs)
	2	3	4	5	6
421-10	Central Government Securities		-	-	-
	State Government Securities		-	-	
421-30	Debenture and Bonds		-		-
421-40	Preference Shares		-		-
421-50	Equity Shares		-		-
421-60	Units of Mutual Funds		-		-
421-80	Other Investments				
To	tal of Investments Other			-	

# Schedule B-15: Stock in Hand (Inventories) [Code 430]

Code No.	Particulars	Current Year Amount (Rs.)	Previous Year Amount (Rs.)
1	2	3	4
430-10	Stores	-	-
430-20	Loose Tools	-	-
430-30	Others	-	-
	Total Stock in hand	-	-

भारतार होस्तार्थात् , उठ्यारहे । नगर हिगाल , उठ्यारही । CH Charlered Accourt

ट्राज्य लेखा आंधकारी नगर निगम, ऋषिकेश

लेखा लिपिक नगर निगम, ऋषिकेश

#### Schodules to Balance Sheet Nagar Nigam- Rishikesh

ode No.	Particulan	Gross Amount (Rs.)	Provision for outstanding revenue (Rs.)	Net Amount (Rs.)	Previous Year Net Amount (Rs.)
3	2	3	4 (Code No. 432)	5= 3 - 4	6
433-30	Beceivables for Property Taxes				
	Current Year	6,280,594.00	930,757.50	5,349,836.50	3,080,208.5
	Receivables outstanding for more than 2 years but not exceeding 3		-	-	
	Yes12	1 I I I I I I I I I I I I I I I I I I I	,		
	3 years to 4 years	1			
	4 years to 5 years		-	-	
	More than 5 years/ Sick or Closed Industries			-	•
	Sub - total	6,280,594.00	930,757.50	5,349,836.50	3,080,208.5
	Less: State Govt Cesses/ levies in Property Taxes - Control account	-	-	-	-
	Net Receivables of Property Taxes	6,280,594.00	930,757.50	5,349,836.50	3,080,208.5
431-19	Receivables of Other Taxes				
	Current Year	-		-	-
	Receivables outstanding for more than 2 years but not exceeding 3 years			-	-
	3 years to 4 years	-	-	-	-
	More than 5 years/ Sick or Closed Industries		<b>-</b>	-	-
	Sub - total				
	Less: State Govt Cesses/ levies in Property Taxes - Control account	· · · · ·	1. 1.12	i Horiza -	
	Net Receivables of Other Taxes	-			•
431-30	Receivables of Cess			ş	
	Current Year	, , , <del>-</del>		-	•
	Receivables outstanding for more than 2 years but not exceeding 3	-	1. Sec.		· · ·
	years 3 years to 4 years	· · · ·	1 ( )	- ·	i
	More than 5 years/ Sick or Closed Industries	· -			
	Sub - total			- · · ·	
431-40	Receivables from Other Sources		e e tel se	lean and	
	Current Year	8,389,204.00		8,389,204.00	6,761,790.0
	Receivables outstanding for more than 2 years but not exceeding 3 years			)	
	3 years to 4 years		-	-	i , -
	More than 5 years/ Sick or Closed Industries				
	Sub - total	8,389,204.00	-	8,389,204.00	6,761,790.0
	Total of Sundry Debtors (Receivables)	14,669,798.00	930,757.50	13,739,040.50	9,841,998.5

The provision made against accrual items would not affect the opening/closing balances of the Demand and Collection Ledgers for the purpose of recovery dues from the concerned parties/individuals.

मगर लिगाम, 15

NAL CHAN M तेखा लिपिक नार नेगम, ऋषिकेश ¥ 718 CO. Bred Accol

)

)

)

2

>

2

5

Note:

लेखा अधिकारी नगए निगम, ऋषिकोश

# Schedules to Balance Sheet Nagar Nigam- Rishikesh

# Schedule B-17: Prepaid Expenses [Code No 440]

3

3

)

)

Code No.	Particulars	Current Year Amount (Rs.)	Previous year Amount (Rs)
1	2	3	4
440-10	Establishment	-	-
440-20	Administrative	109,046.38	-
440-30	Operations & maintenance	-	-
Total	Prepaid expenses	109,046.38	-

# Schedule B-18: Cash and Bank Balances [Code No 450]

Code No.	Particulars	Current Year	Previous year	
		Amount (Rs.)	Amount (Rs)	
1	2	3	4	
450-10	Cash	-	-	
	Balance with Bank -			
	Municipal Funds			
450-21	Nationalised Banks	28,492,772.65	7,405,441.50	
450-22	Other Scheduled Banks			
450-23	Scheduled Co-operative			
	Banks			
450-24	Post Office	-	-	
450-25	Treasury account			
	Sub-total	28,492,772.65	7,405,441.50	
	Balance with Bank -	n 1997 - San		
450-41	Special Funds Nationalised Banks	432,989.42	421,493.42	
450-42	Other Scheduled Banks	-	-	
450-43	Scheduled Co-operative			
	Banks	-	-	
450-44	Post Office		-	
	Sub-total	432,989.42	421,493.42	
$V_{L^{(p)}}$			.*	
	Balance with Bank -			
	Grant Funds			
450-61	Nationalised Banks	87,634,086.41	46,699,264.07	
450-62	Other Scheduled Banks			
450-63	Scheduled Co-operative			
	Banks			
450-64	Post Office			
450-65	Treasury	39,643,217.76	134,876,841.20	
	Sub-total	127,277,304.17	181,576,105.33	
Total Casl	h and Bank balances	156,203,066.24	189,403,040.2	

NOV ALL PROVIDENT **AU** 25 ा, ऋषिकेश

लेखा अधिकारी नगर निगम ऋषिकेश

#### Schedules to Balance Sheet Nagar Nigam-Rishikesh

Code No.	8-19: Leans, advances and deposits [Co Particulars	Opening Balance at the beginning of the year (Rs.)	Paid during the current year (Rs.)	Recovered during the year (Rs.)	Balance outstanding at the end of the year (Rs.)
1	2	3	4	5	6
450-10	Loans and advances to employees		-	-	-
	Employee Provident Fund Loans		-	-	-
450-30	Loans to Others	-	•		-
450-40	Advance to Suppliers and Contractor		-	•	-
	Advance to Others	-	-	-	-
450-50	Deposit with External Agencies	-	-		-
	Other Current Assets	-	-		-
	Sub -Total	-	-	-	-
451-	Less: Accumulated Provisions against Loans, Advances and Deposits (Schedule B - 18 (a))	-	-	-	
	Total Loans, advances, and deposits	•	-	-	-

Schedule B-19 (1): Accumulated Provisions against Loans, Advances, and Deposits (Code No 461)

Code No.	Particulars	Current Year Amount (Rs.)	Previous year Amount (Rs)
1	2	3	4
461-10	Loans to Others		-
461-20	Advances		-
461-30	Deposits	-	-
	Total Accumulated Provision	•	-

Schedule B-20: Other Assets [Code No 470]

)

,

Code No.	Particulars	Current Year Amount (Rs.)	Previous year Amount (Rs)
1	2	3	4
470-10	Deposit Works		-
470-20	Other asset control accounts		-
	Total Other Assets		-

Schedule B-21: Miscellaneous Expenditure (to the extent not written off) [Code No 480]

Code No.	Particulars	Current Year Amount (Rs.)	<ul> <li>Previous year Amount (Rs)</li> </ul>
1	2	3	4
480-10	Loan issue expenses deferred		-
480-20	Discount on issue of loans	-	-
480-30	Deferred Revenue Expenses	•	-
480-90	Others	-	
To	otal Miscellaneous Expenditure		-



लेखा अधिकारी नगर निगम, ऋषिकेरा

Minor Code No	Particulars	Current year (Rs.)	Previous year (Rs.)
1	2	3	4
110-01	Property tax	11,649,711.00	
110-02	Water tax		
110-03	Sewerage Tax		
110-04	Conservancy Tax		
110-05	Lighting Tax		
110-07	Vehicle Tax		
110-08	Tax on Animals	-	
110-11	Advertisement tax		
110-12	Pilgrimage Tax	-	-
110-80	Other taxes	-	
-	Sub-total	11,649,711.00	
110-90	Less		
	Tax Remissions and Refund [Schedule I - 1 (a)]	-	
	Sub-total	-	
	Total tax revenue	11,649,711.00	

# Schadula L1: Tax Payanua (Cada No. 110)

•

)

)

# Schedule I-1 (a): Remission and Refund of taxes

Code No.	Particulars	Current Year Amount (Rs.)	Previous Year Amount (Rs.)
1	2	3	4
1100100	Property taxes	-	
1101100	Advertisement tax	-	-
1108000	Others	-	-
Tot	al refund and remission of tax revenues	-	-

Note: The totals of this Schedule should be equal to the amount as per the total in Schedule I - 1





(Wh लेखा अधिकारी नगर निगम, ऋषिकेश

# Schedule I-2: Assigned Revenues & Compensation (Code No 120)

•

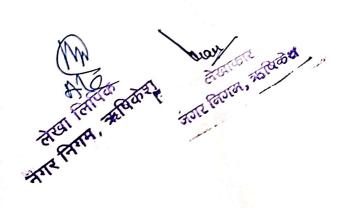
)

Code No.	Particulars	Current Year Amount (Rs.)	Previous Year Amount (Rs.)
1	2	3	4
120-10	Taxes and Duties collected by others	-	-
120-20	Compensation in lieu of Taxes/ duties	-	-
120-30	Compensation in lieu of Concessions	-	-
To	otal assigned revenues & compensation	-	-

# Schedule I-3: Rental income from Municipal Properties (Code No 130]

Code No.	Particulars	Current Year Amount (Rs.)	Previous Year Amount (Rs.)
1	2	3	4
130-10	Rent from Civic Amenities	4,280,184.00	-
130-20	Rent from Office Buildings	2 1 H	-
130-30	Rent from Guest Houses		-
-130-40	Rent from lease of lands	-	-
130-80	Other rents	Nang tan sa sa	·
	Sub-Total	4,280,184.00	1
130-90	Less: Rent Remission and Refunds	-	
	Sub-total	-	-
Tota	Rental Income from Municipal Properties	4,280,184.00	-





लेखा अधिकारी नगर निगम, आधिकेल्ल

Schedule I-4: Fees & User Charge	s [Code No 140]	
----------------------------------	-----------------	--

1

3

9

3

9

)

)

Code No.	Particulars	Current Year	Previous Year Amount (Rs.)
1	2	Amount (Rs:)	
-		3	4
140-10	Empanelment & Registration Charges	271,515.00	-
140-11	Licensing Fees	212,204.00	
140-12	Fees for Grant of Permit		-
140-13	Fees for Certificate or Extract	214,652.00	-
140-14	Development Charges	2,256,088.00	-
140-15	Regularisation Fees		-
140-20	Penalties and Fines	1,321,335.00	-
140-40	Other Fees	13,409,624.28	-
140-50	User Charges	4,436,930.00	-
140-60	Entry Fees	-	
140-70	Service/ Administrative Charges	11,645,771.00	-
140-80	Other Charges	-	· · ·
	Sub-Total	33,768,119.28	-
1 40 00	Less:		in a state and
140-90	Rent Remission and Refunds		a an
	Sub-total	-	
		33,768,119.28	· _
Total	income from Fees & User Charges		





ण्रे लेखा अधिकारी नगर जिल्ल

# Schedule I-S: Sale & Hire Charges [Code No 150]

)

)

Detailed Head Code	Particulars	Current Year Amount (Rs.)	Previous Year Amount (Rs.)
1	2	3	4
150-10	Sale of Products	8,500.00	-
150-11	Sale of Forms & Publications	715,680.00	-
150-12	Sale of stores & scrap	-	
150-30	Sale of Others	-	-
150-40	Hire Charges for Vehicles	-	
150-41	Hire Charges for Equipment	-	-
Total	income from Sale & Hire charges	724,180.00	-

Schedule I-6: Revenue Grants, Contributions & Subsidies [Code No160]

Code No.	Particulars	Current Year Amount (Rs.)	Previous Year Amount (Rs.)
1	2	3	4
160-10	Revenue Grant	281,609,927.66	-
160-20	Re-imbursement of expenses		-
160-30	Contribution towards schemes		· -
Total Reve	nue Grants, Contributions & Subsidies	281,609,927.66	_

## Schedule I-7: Income from Investments - General Fund [Code No 170]

Code No	Particulars	Current Year Amount (Rs.)	Previous Year Amount (Rs.)
1	2	3	4
170-10	Interest on Investments		-
170-20	Dividend	-	-
170-40	Profit in Sale of Investments	-	
170-80	Others	t	x
Тс	tal Income from Investments	-	A 2 14



लेखा अधिकारी नगर निगम, ऋषिकेश

# Schedule I-S: Interest Earned [Code No 171]

.

)

)

)


Code No.	Particulars	Current Year Amount (Rs.)	Previous Year Amount (Rs.)
1	2	3	4
171-10	Interest from Bank Accounts	485,653.00	-
171-20	Interest on Loans and advances to	-	-
171-30	Interest on loans to others	-	-
171-40	Other Interest	-	-
	Total Interest Earned	485,653.00	-

# Schedule I-9: Other Income [Code No180]

Code No.	Particulars	Current Year Amount (Rs.)	Previous Year Amount (Rs.)
1	2	3	4
180-10	Deposits Forfeited		-
180-11	Lapsed Deposits	-	· -
180-20	Insurance Claim Recovery	12,818.00	-
180-30	Profit on Disposal of Fixed asses		-
180-40	Recovery from Employees		-
180-50	Unclaimed Refund/Liabilities		
180-60	Excess Provisions written back		
180-80	Miscellaneous Income	128,670.00	-
	Total. Other Income	141,488.00	-

# Schedule I-19: Income from Projects taken on Commercial basis [Code No 190]

Code No	Particulars	Current Year Amount (Rs.)	Previous Year Amount (Rs.)
1	2	3	4
190-10	Income from commercial projects	-	-
190-10	Income from Deposit works	-	-
Tota	al Income from Commercial projects	-	-



लेखा अधिकारी भगर निगम, ऋषिकेश

# Schedule I-10: Establishment Expenses [code no 210]

PPP

-

-

1

-3

-)

- )

-)

-)

-)

- >

-5

-5

5

5

5

5

2

-)

コリコクショ

Code No.	Particulars	Current Year Amount (Rs.)	Previous Year Amount (Rs.)
1	2	3	4
210-10	Salaries, Wages and Bonus	143,707,294.00	-
	Benefits and Allowances	9,435.00	-
210-30	Pension		-
210-40	Other Terminal & Retirement Benefits	2,078,316.00	· -
	Total establishment expenses	145,795,045.00	-

# Schedule I-11: Administrative Expenses [Code No 220]

Code No.	Particulars	Current Year Amount (Rs.)	Previous Year Amount (Rs.)
1	2	Amount (KS.)	4
220-10	Rent, Rates and Taxes		· · · · -
220-11	Office maintenance	6,117.00	-
220-12	Communication Expenses	210,311.00	-
220-20	Books & Periodicals		·
220-21	Printing and Stationery	2,279,732.00	-
220-30	Travelling & Conveyance	7,321,108.00	
220-40	Insurance	120,270.62	- <u>-</u> -
220-50	Audit Fees		-
220-51	Legal Expenses	23,600.00	-
220-52	Professional and other Fees	972,474.00	× _2
220-60	Advertisement and Publicity	10,755,777.00	-
220-61	Membership & subscriptions		-
220-80	Other Administrative Expenses	729,442.00	-
	Total administrative expenses	22,418,831.62	-



लेखा आधिकारी नगर निगम, अहबिकोश

# Schedule I-12: Operations and Maintenance [Code No 230]

Code No.	Particulars	Current Year Amount (Rs.)	Previous Year Amount (Rs.)
1	2	3	4
230-10	Power & Fuel	10,441,772.00	-
230-20	Bulk Purchases	-	-
230-30	Consumption of Stores	12,037,078.00	-
230-40	Hire Charges	1,614,596.00	-
230-41	Repairs & maintemamace -Statues & Heritage asstes		
230-50	Repairs & maintenance -Infrastructure Assets	1,166,929.00	-
230-51	Repairs & maintenance - Civic Amenities	247,991.00	-
230-52	Repairs & maintenance - Buildings	3,009,266.00	-
230-53	Repairs & maintenance - Vehicles	1,627,508.00	-
230-59	Repairs & maintenance - Others	1,500,491.00	-
230-80	Other operating & maintenance expenses	51,508,595.00	_
	Total Operating & Maintenance Expense	83,154,226.00	-

## Schedule I-13: Interest & Finance Charges [Code No 240]

Code No.	Particulars	Current Year Amount (Rs.)	Previous Year Amount (Rs.)
1	2	3	4
240-10	Interest on Loans from the Central Government	-	. <del>-</del> 3
240-20	Interest on Loans from the State Government		-
240-30	Interest on Loans from Government Bodies & associations	-	-
240-40	Interest on Loans from International Agencies	-	-
240-50	Interest on Loans from Banks & Other Financial Institutions	-	ал — — — — — — — — — — — — — — — — — — —
240-60	Other Interest	-	-
240-70	Bank Charges	11,402.79	-
240-80	Other Finance Expenses	-	-
	Total Interest & Finance Charges	11,402.79	-



ुआर लेखा अधिकारी नगर निगम, ऋषिकेश

## Schedule I-14: Programme Expenses [Code No 250]

Code No.	Particulars	Current Year	<b>Previous Year</b>
		Amount (Rs.)	Amount (Rs.)
1	2	3	4
250-10	Election Expenses	•	-
250-20	Own Programmes	5,328,112.00	-
250-30	Share in Programmes of others	-	-
	Total Programme Expenses	5,328,112.00	-

#### Schedule I-15: Revenue Grants, Contributions & Subsides [Code No 260]

Code No.	Particulars	Current Year	<b>Previous Year</b>
		Amount (Rs.)	Amount (Rs.)
			and the second second second
1	2	3	4
260-10	Grants Given (Give details)	-	-
260-20	Contributions Given (Give details)	-	-
260-30	Subsidies Given (Give details)	-	-
Total	Revenue Grants, Contributions &		
	Subsidies given	-	-

#### Schedule I-16: Provisions & Write off [Code No 270]

Code No.	Particulars	Current Year Amount (Rs.)	Previous Year Amount (Rs.)
1	2	3	4
270-10	Provisions for Doubtful receivables	889,453.00	-
270-20	Provision for other Assets	-	-
270-30	Revenues written off	-	-
270-40	Assets written off	-	-
270-50	Miscellaneous Expense written off	· -	-
	Total Provisions & Write off	889,453.00	-

#### Schedule I-17: Miscellaneous Expenses [Code No 271]

Code No.	Particulars	后期的10亿元的4-元的标准时代4-Factor的	Previous Year Amount (Rs.)
1	2	3	4
271-10	Loss on disposal of Assets	-	-
271-20	Loss on disposal of Investments	-	-
271-80	Other Miscellaneous Expenses	-	-
Т	otal Miscellaneous expenses	-	-

#### Schedule I-18: Prior Period Items (Net) [Code No 280]

Code No.	Particulars		Previous Year Amount (Rs.)	
1	2	3	4	1
	Prior Period Income	-	-	WAL CH
	Prior Period Expenses	-	-	Let Mrs
	Total Prior Period (Net) (a-b)	-	-	1/[2]
				· (( * (

र्त्त्र विरास, उठ्ठविकेश मगर विरास, उठ्ठविकेश संखा हि

25 लेखा अधिकारी नगर निगम, जाधिकेश

# ULB NAME: NAGAR NIGAM- Rishikesh


#### Part I - Notes to Accounts

J

- 1. The objective of the Financial Statements is to give a true and fair view of the financial position of the ULB, as well as its financial performance during the year. In order to ensure this, explanations on the figures shown in the Financial Statements is provided wherever necessary and any material fact which has a bearing on the Financial Statements has disclosed. Items that require disclosure in the notes to accounts include contingent liabilities, if any, events occurring after the Balance Sheet which have an impact on the Financial Statements, extraordinary items, if any, legal disputes, the final disposal of which will have an effect on the Financial Statements, etc.
- ULB has switched over to accrual basis of accounting from traditional cash basis of accounting from 1<sup>st</sup> April, 2021 as per the procedure, manner and form prescribed under applicable municipal acts and accounting manual.
- 3. Contingent Liabilities represent an obligation, relating to a past transaction or other event or condition, that may arise in consequence of a future event now deemed possible but not probable. It represents a claim against the ULB which is contingent on the happening of a future uncertain event, the financial implications of which may or may not be ascertainable at the end of an accounting period.
- 4. Contingent Assets represents inflow of economic benefits or service potential is probable, but not virtually certain.
- 5. Contractual liabilities not provided for:
  - **5.1.** Amount of contracts entered on account of capital works but on which no works has commenced, or contracts entered but part payments have been made and there is a contractual balance to be paid later upon completion of work.
    - 5.2. In respect of claims against the ULB, pending judicial decisions
    - 5.3. In respect of claims made by employees
    - 5.4. Other escalation claims made by contractors
    - 5.5. In case of any other claims not acknowledged as debts



6. Previous year's figures have been regrouped/ rearranged, wherever considered necessary.



লেঁজা সাহিজ্যার্থা নগাং নিদান, ডাংকিচ

## 7. Reserves and surplus

3

22222222

9

1

3

3

9

1

1

5

5

5

3

5

- 7.1. Municipal General Fund: The municipal or general fund is the general operating fund of an ULB. It is used to account for all financial resources except those related to any special or trust funds. ULB's Municipal General Fund includes General Fund and Basic Service Urban Poor Fund. The net balance in General Fund as on 31<sup>st</sup> March 2022 was stood with Rs. 16,977,027.62/- after considering the effect of income & expenditure.
- **7.2. Earmarked Fund:** Funds representing Special Funds to be utilised for specific purposes. Rs. 4,32,989.42 fund was earmarked Fund as on 31.3.2022.
- **7.3. Reserves:** The Reserve which represents capital contribution was stood as on 31<sup>st</sup> March 2022 amounting to Rs. 206,115,021.58/- that has been created by capitalizing the asset.

# 8. Fixed Assets and Depreciation

8.1. Fixed assets owned is Rs. 807,751,171.00 and Accumulated Depreciation amounted to Rs. 595,229,442.33 as on 31.3.2022.

# 8.2. List of assets which have been handed over to the ULB, but the title deed has not been executed:

 SN
 Category of Asset
 Particulars of Asset
 Date of Handover
 Cost of Assets

 No such details provided by the ULB.
 No such details provided by the ULB.
 No such details provided by the ULB.
 No such details provided by the ULB.

8.3. List of assets, of which cost could not be ascertained thus has been valued at Re. 1 in the Balance Sheet:

SN Category of Asset	Particulars of Asset Asset I	dentification Nom	inal Value of Reaso Asset	on for uncertainty of Value
	No such asset was	identified in the ULB.		

# 8.4. List of assets which are in permissive possession and no economic benefits are being derived from it:

SN Category of Asset	Particulars of	Asset	Location of	Date of Acquisition	Written down
	Asset	Identification no.	Asset	of Asset	value as on
					31/03/2022
		No such details provic	led by the ULB.		
×					



लखा आधकारा

लखा आधकारा 27 नगर निगम, ऋषिकेश

## Part II - Significant Accounting Policies

# 1. Basis of Accounting

- The Financial Statements for the Financial Year 1<sup>st</sup> April 2021 to 31<sup>st</sup> March 2022 has been prepared on accrual 1.1. basis as per Uttarakhand Municipal Accounting Manual 2021.
- The financial statements have been prepared under double entry accrual system of accounting as per 1.2. Uttarakhand Municipal Accounting Manual 2021.
- All figures are in Indian Rupees. 13.

#### 2. Historical Cost and Going concern

- Financial Statements have been prepared on historical cost convention. 2.1.
- Financial Statements have been prepared on going concern basis and accounting policies have been consistently 2.2. followed throughout the period.

#### 3. Recognition of Revenue

#### 3.1. **Tax Revenue**

- a. Revenue in respect of Property and related Taxes are recognized in the period in which they become due and demands are ascertainable.
- b. Property tax is accrued at the beginning of the year.
- c. Advertisement Taxes, in case auctioned to external agencies, are recognized as per the terms of agreement. In all other cases, when permission for advertisement is granted for the first time, the Advertisement Tax is accrued at the point when tax is paid and permission is granted. After the first year, Advertisement Tax is accrued when renewal is due.
- d. Revenues in respect of Profession Tax on Institutions/ Professionals/ Traders are accrued in the year to which it pertains when demands are ascertainable based on applicable Acts of the State.
- e. Revenues in respect of Profession Tax from employees are recognized on actual receipt.

#### 3.2. Non Tax Revenue

>

- a. Revenue in respect of Connection Charges for Water Supply is recognized on actual receipt.
- b. Revenue in respect of Water Tanker Charges and Road Cutting Charges, Penalties are recognized on actual receipt.
- c. Revenue in respect of Advertisement rights are accrued based on the terms of the contract.
- Revenue in Prespect of Trade License Fees are accrued in the year to which it pertains, when demands are d. ascertainable based on the terms of the Acts and Rules.

28

B लेखा अधिकारी नगर निगम, ग्राधिकेश Revenues respect of rents from properties are accrued based erms of agreement.

हिर्हाउनि



- f. Interest and penalties on late collection of rental income have been reckoned on accrual basis.
- g. During the year, rental income has been accounted on cash basis due to uncertainty on the amount to be demanded because of an ongoing litigation on the rental agreement.

## 3.3. Assigned Revenue

a. Assigned revenues like Duty/Surcharge on transfer of Immovable properties are accounted during the year only upon actual receipt.

### 3.4. Other revenue

- a. Other income, in respect of which demand is ascertainable and can be raised in regular course of operations of the ULB, are recognized in the period in which they become due i.e. when demand is ascertainable.
- b. The Other Incomes, which are of an uncertain nature or for which the amount is not ascertainable or where demand is not raised in regular course of operations of the ULB, are recognized on actual receipt.

# 3.5. Provision against receivables

- a. Provision has been maintained for doubtful receivables to the extent considered necessary as per the accounting policy consistently applied from year to year.
- b. Where waiver scheme is allowed by Government of Uttarakhand, demand bills have been raised showing the gross bill and waiver amount separately.
- c. In calculation of arrears of property tax, arrears which relates to sick and closed industries 100% provision has been made on an individual basis.

# 4. Recognition of Expenditure

- 4.1. Establishment expenses have been recognized on accrual basis at the end of each month. Contribution towards contributory pension fund has been accounted as and when the salary expenditure is accrued.
- 4.2. Leave encashment, pension (including commuted pension), are reckoned only upon passing of bills for payment.
- 4.3. Expenditure on works has been accounted on approval of running bills after certification of the work. The expenditure has been accounted under maintenance or capital work in progress depending on the nature of work undertaken.
- 4.4. Other Revenue Expenditures are treated as expenditures as and when they become due.
- 4.5. Provisions for expenditures are made at the year-end for all bills received.



लेखा सधिकारी नगए निगल, उहालिक

# 5. Fixed Assets (ASLB - 17)

#### Recognition 5.1.

•

)

- a. All Fixed Assets are carried at cost less accumulated depreciation. The cost of fixed assets shall include cost incurred/ money spent in acquiring or installing or constructing fixed asset, interest on borrowings directly attributable to acquisition or construction of qualifying fixed assets up to the date of commissioning of the assets and other incidental and indirect expenditures incurred up to that date
- b. Assets costing less than Rs.5000 are written off
- c. Any Fixed Asset, which has been acquired free of cost or in respect of which no payment has been made is recorded at nominal value of Re. 1/-.
- d. Gross amount paid or payable for works based on noting in the Measurement Book as on 31 March 2022 has been recognized as capital work in progress.
- e. Capital works in progress are transferred to the respective fixed asset accounts as and when the works are completed.

#### 5.2. Depreciation is provided on Straight Line Method.

- a. Depreciation is charged on fixed assets on Straight Line method on the basis of useful life of assets and as per the rates prescribed in the accounting policy of UMAM 2021.
- b. Full year depreciation is provided for fixed assets capitalized in the first half of the year (before October 1). For fixed assets capitalized in the second half (on or after October 1) of the Financial Year, depreciation is provided for half a year.

### 6. Long Term liabilities:

Long Term liability is made up of Borrowings directly taken by the ULB as well as those given as part of schemes 6.1. sponsored by Central/ State Government or by multilateral or any other funding agencies. Liability under direct borrowing is accounted for on the basis of actual receipt of funds.

# 7. Borrowing cost

Interest on borrowings specifically identified with fixed assets is capitalized under the respective fixed asset 7.1, accounts.

30

नगर निगम, ज्यूषिकेश

Interest on general borrowings is charged to the income and expenditure account. 7.2.

# 8. Inventory

Inventory items have been valued at cost based on First in First out method. 8.1. מושו שווטעות

Way Aranane Arana arange



9. Deposit Received by ULB as on 31.3.2022 is Rs. 16,27,807.00

10. Prepaid expenses amounted to Rs. 1,09,046.38.

#### 11. Grants

3

2

9

9

)

- 11.1. The Closing balance of grant as on 31.3.2022 is Rs. 12,72,77,304.17.
- 11.2. Specific grants towards revenue expenditure received prior to the incurring of expenditure has been treated as liability till such time that expenditure is incurred. Grants received and receivable in respect of specific revenue expenditure has been recognized as income in the accounting period in which the corresponding revenue expenditure is charged to Income and Expenditure Account.
- 11.3. Specific Grants received towards capital expenditure has been treated as a liability till such time that the fixed asset is constructed or acquired. On construction or acquisition of assets, the extent of amount of liability has been treated as a capital receipt and has been transferred from respective Grant Account to the Capital Contribution.
- 11.4. Capital Grants received by the ULB as a nodal agency or implementing agency for intended purpose and which does not result in creation of assets with ownership rights for the ULB, are netted against the grant upon utilization. Only the unutilized portion of such grants, are carried over in the Balance Sheet as a liability.

#### 12. Employee benefits


12.1. Contributions for retirement benefits such as Pension, gratuity, etc., made by the ULB are recognized as and when they are due.

#### 13. Investments

13.1. Investments are carried at cost. Any permanent fall in the carrying value of the investments are provided for.

#### 14. Stores and Spares:

- 14.1. Stores and spares are valued as on 31<sup>st</sup> March 2022 at the cost based on Weighted Average method of costing has been used.
- 15. The difference between assets and liabilities has been recognized as the opening balance of Municipal General Fund



জেন্দ্রা **अधिकारी** 311गए निगम, স্যাজি

Part III - Disclosure

1. General:

J

))))

•

,

)

1

1.1. Age analysis of receivables and payables:

	Particulars	Balance as on 31/03/2022	Age-wise analysis			
S. No.			Less than 2 Years	2-3 Years	3-4 Years	>4 Years
1	Sundry Receivables			1999 - 1999 -		
	Property Tax	62,80,594.00	51,92,243	1,48,219	68,948	8,71,184
	Other Taxes	0	0	0	0	0
	Fees and User Charges	0	0	0	0	0
	Other Sources	83,89,204.00	83,89,204	0	0	0
	Total Receivables	1,46,69,798.00	1,35,81,447	1,48,219	68,948	8,71,184
2	Sundry Payables					
	Contractors Payment	0	0	0	0	0
	Creditors	23,606,108	· 0	0	0	0
	Employee Liabilities	5,576,147	0	0	0	0
	Recoveries Payable	890,427	0	0	0	0
	Government Dues Payable	70,050	0	0	0	0
	Total Payables	30,142,732	0	0	0	0

Note: the ageing format similar to MIS 8 of UMAM 2021

**1.2.** The balances of bank as on 31.3.2022 as per detail provided by ULB are as follows. The details of these bank

2,84,92,772.65
2,04,52,772.05
4,32,989.42
8,76,34,086.41
3,96,43,217.76
15,62,03,066.24



Wh/ लेखा अधिकारी नगर निगम, ऋषिकेश

1.3. Annual Financial Statement as on 31st March 2022 has been compiled based on the documents and information provided by the ULB.

TUR FAULA, 25 BED

For, Tiberwal Chand & Co. Chartered Accountants

CA Roshan Jain Authorized Signatory M. No. 518422

> लेखा लिपिक नगर निगम, ऋषिकेश

एम्फ्र लेखा अधिकाश

नगर निगम, अधिकेश